VIEW COLOR®


PORCELAIN PERFORMANCE DATA

COLORED BODY PORCELAIN TILE - Rectified Monocaliber

PHYSICAL PROPERTIES	TEST ASTM	NORTH AMERICAN STANDARD A137.1	RESULTS		
Water absorption *	C373	≤ 0.5%	COMPLY WITH ANSI A137.1		
DCOF Average dynamic coefficient of friction **	BOT 3000 test	≥ 0.42	≥ 0.42		
Skid Resistance	DIN 51097				
Skiu Resistance	DIN 51130	-	-		
Resistance to freeze/thaw cycling *	C1026	As reported	RESISTANT		
Resistance to thermal shock	C484	As reported	RESISTANT		
Warpage (edge)	C485	Warpage ± 0.4% or ± 0.05 in	COMPLY WITH ANSI A137.1		
Warpage (diagonal)	C485	Warpage ± 0.4% or ± 0.07 in	COMPLY WITH ANSI A137.1		
↓↓ Wedging	C502	± 0.25% or ± 0.03 in	COMPLY WITH ANSI A137.1		
Chemical resistance	C650	As reported	UNAFFECTED		
* Resistance to stain	C1378	As reported	UNAFFECTED		
Thickness	C499	Range: 0.04 in	COMPLY WITH ANSI A137.1		
Breaking strength	C648	250 lbf or greater	COMPLY WITH ANSI A137.1		

- * Average values referred to our production and related to the matt finish of the product.
 ** As far as values relating to the matt finish of the product and to tests carried out by certified external laboratories whose results are availele upon request at Headoffice, we are willing to check the lot you are interested in purchasing.
- Be sure to use tiles belonging to the same caliber.
- Test results are available on request.
- The information provided can be subject to change. Please refer to **Icusa.com** for the latest, most accurate and up-to-date information.







zcollection.com

COLLECTION

~



CCLOR SHADES OF CREATIVITY

🖬 AAAA AAAA AAAA AAAA

FFFFF






original combinations with a strong personality

enhancing the style of any environment, both

residential and commercial.


VIEW COLOR®

COLORED BODY PORCELAIN TILE - Rectified Monocaliber



The color of tiles printed in this catalog may differ from actual tiles. Tile color reproductions in this catalog are representative only. Slight tone and shade variations are inherent in porcelain tiles. Before selecting a color, we recommend that you contact your local representative, who will provide you with a sample piece of the Color Shading requested tile.

This porcelain tile product is manufactured with a V2 shade variation. Remember that the amount of color as well as the texture of each piece may vary from tile to tile. Inspect the product immediately upon delivery and select tiles from many boxes during installation to minimize and blend any possible color difference.



PORCELAIN MOSAICS

MATT FINISH

12"x12" MOSAIC H ≩0.35"/9mm







VISION PEARL





Star White

Mosaic H 2.83″x0.9″ 12″x12″

SIZES 3"x12" / 12"x24"

MATT FINISH

Color shading

V2





Available sizes 12"x24" 3"x12" MATT MATT ★0.35" ★0.35"



STAR WHITE





RECOMMENDED USE

Vision Color matt finish is recommended for indoor floors, walls, countertops, and outdoor walls in commercial and residential applications. The use of Vision Color matt finish is not recommended for outdoor floors (for that application use Frontier20). Landmark recommends an offset no greater than 30%, if a staggered pattern is required for tiles of 20" inches or longer. Landmark recommends the use of leveler for a proper installation.

CARE AND MAINTENANCE

Do not apply any wax or sealer to the product after installation. Regular cleaning is the best way to keep tiles looking good. Use clean, hot water (add household cleaner for more aggressive cleaning). Rinse thoroughly and dry with a soft cloth to prevent water spots. Please visit lcusa.com. For further information regarding the care and maintenance of Landmark products.


WARRANTY

Landmark guarantees that its products will meet or exceed the performance specifications set out in ANSI A137.1- 2012 and in the performance specifications section of the Landmark general catalog. For more information, please visit our website at lcusa.com.

COORDINATED COVE BASE AND BULLNOSE FROM VISION AND VISION COLOR COLLECTIONS

	COVE BASE 6"x12"				BULLNOSE 3"x24"					
	VISION PEARL	VISION TAUPE	VISION CONCRETE	VISION COLOR STAR WHITE	VISION COLOR STAR BLACK	VISION PEARL	VISION TAUPE	VISION CONCRETE	VISION COLOR STAR WHITE	VISION COLOR STAR BLACK
				\bigcirc					\bigcirc	
OCEAN BLUE			•	•				•	•	
RIVER BLUE				•					•	
FOREST GREEN	•			•		•			•	
JADE GREEN	•			•		•			•	
LAVA RED		•		•			•		•	
PALE RED		•		•			•		•	
STAR WHITE				•					•	
STAR BLACK				•	•				•	•

MixRed Mix Green Star Black Mosaic H 2.83″x0.9″ 12″x12″ Mosaic H 2.83"x0.9" 12"x12" Mosaic H 2.83"x0.9" 12"x12"



Mix Blue

Mosaic H 2.83″x0.9″

12"x12"

$\mathsf{VIEWC} OR^{\otimes} \mathsf{VIEWC}^{\otimes}_{\mathsf{ION}} \mathsf{VI$

VIEW COLOR WIDENS THE NEUTRAL COLOR PALETTE OF Z COLLECTION'S RESIN EFFECT WITH NEW CONTEMPORARY COLORS, TO DESIGN ORIGINAL COMBINATIONS.



VISION MOKA



'ALL DESIGN sion Color Star Black - 3″x1.